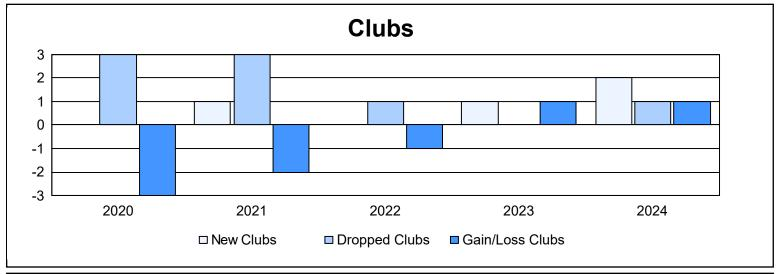
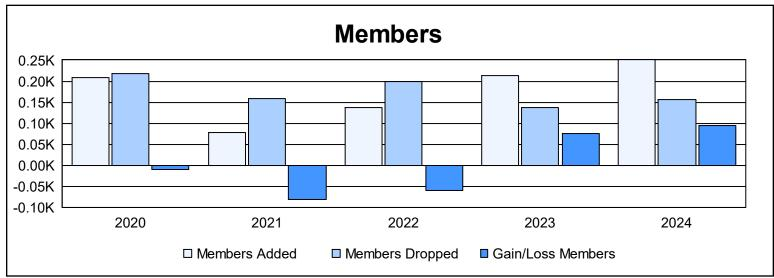
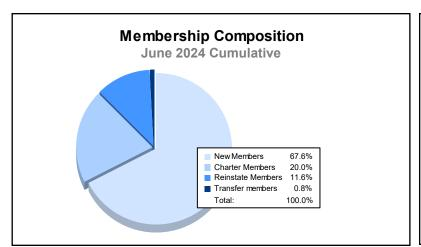
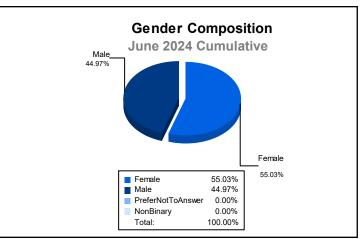
District LD 2 As of June 2024 Cumulative

| Year | New Clubs | Dropped Clubs | Gain/ Loss Clubs | New Members | Charter Members | Reinstate Members | Transfer Members | Total Member Added | Total Members Dropped | Gain/ Loss Members |
|-----------|--------------|------------------|------------------------|----------------|--------------------|----------------------|---------------------|--------------------------|-----------------------------|--------------------------|
| 2019-2020 | 0 | 3 | -3 | 189 | 1 | 3 | 16 | 209 | 218 | -9 |
| 2020-2021 | 1 | 3 | -2 | 44 | 32 | 1 | 0 | 77 | 158 | -81 |
| 2021-2022 | 0 | 1 | -1 | 102 | 1 | 27 | 8 | 138 | 199 | -61 |
| 2022-2023 | 1 | 0 | 1 | 171 | 34 | 3 | 4 | 212 | 136 | 76 |
| 2023-2024 | 2 | 1 | 1 | 169 | 50 | 29 | 2 | 250 | 155 | 95 |
| Average | 1 | 2 | -1 | 135 | 24 | 13 | 6 | 177 | 173 | 4 |









MBR0065 Page 2 of 2 9/11/2024 1:35:55PM